Pre-Survey:

Please complete the brief survey by using the Hawaii AFP Polling

Stephen A. Brunton, MD, FAAFP, CDCES

**Executive Director** 

Primary Care Education Consortium



Improving
Migraine
Management
in Primary Care:

The Role of CGRP Antagonism

Stephen A. Brunton, MD, FAAFP, CDCES


**Executive Director** 

**Primary Care Education Consortium** 



### Sponsorship and Support

This presentation is sponsored by



and supported by an educational grant from Pfizer Inc.

## Faculty Disclosure Information

Primary Care Education Consortium adheres to the conflict-of-interest policy of the ACCME and the AMA. It is the policy of PCEC to ensure balance, independence, objectivity, and scientific rigor in all of its educational activities. All individuals in a position to control the content in our programs are expected to disclose any relationships they may have with commercial companies whose products or services may be mentioned so that participants may evaluate the objectivity of the presentations. In addition, any discussion of off-label, experimental, or investigational use of drugs or devices will be disclosed by the faculty. Only those participants who have no conflict of interest or who agree to an identified mitigation process prior to their participation were involved in the CME activity.

#### Disclosures

- Stephen Brunton, MD, FAAFP, CDCES, has disclosed that he is on the advisory board and/or speakers bureau for Abbott Diabetes, AstraZeneca, Bayer, Biolinq, Boehringer Ingelheim, Lifescan, Lilly, Novo Nordisk, Sanofi, and holds stock options for Paracrine.
- Linda Davis, MD, consultant and disease state speaker for Lilly, consultant for Abbvie, Amgen
- Marlene Okoth, MD, medical writer, and Michael Hanak, MD, CME Reviewer, have no disclosures to report.

· All relevant financial relationships have been mitigated.

## **Learning Objectives**


#### Participants in this presentation should be able to...

Describe the role of CGRP in the pathophysiology of migraine headache.

Describe the role of targeted CGRP therapy and approved CGRP antagonists in the acute and preventive treatment of migraine headache.

Describe patient preferences and how they impact drug compliance and treatment outcomes.

### Outline




















## Outline




















Migraine is the second most common cause of primary headache after tension headache. . . . Migraine is the most common type of primary headache seen in primary care!

	Tension headache	Migraine
Age of onset	20 – 50 years	10 – 40 years
Location	Bilateral and symmetrical	Usually unilateral
Severity	Mild to moderate	Moderate to severe
Duration	30 minutes – 7 days	4 – 72 hours
Character	"Pressure" "Tightening"	"Throbbing"
Associated symptoms	None present	Prodromal symptoms and an aura

## A migraine is a complex neurological disorder that is usually characterised by a unilateral headache.



Throbbing headache lasting 4 – 72 hours



Sensitivity to light and sound



Nausea in 80%



Vomiting in 50%

## Diagnosis of Migraine without Aura

# At least 5 attacks lasting 4-72 hours with at least 2 of the following:

- 1. Unilateral location
- 2. Pulsating quality
- 3. Moderate to severe pain
- 4. Aggravation or avoidance of physical activity

## During the headache at least one of the following:

- 1. Nausea and/or vomiting
- 2. Photophobia and phonophobia
- 3. Not better accounted for by another ICHD-3 diagnosis

## Diagnosis of Migraine with Aura

## At least 2 attacks with 1 or more of the following fully reversible aura symptoms:

- Visual
- 2. Sensory
- 3. Speech and/or language
- 4. Motor
- 5. Brainstem
- 6. Retinal

#### At least 3 of the following:

- 1. At least 1 aura symptom spreads gradually over >5 minutes
- 2. 2 or more occur in succession
- Each aura symptom lasts 5-60 minutes
- 4. At least one aura symptom is unilateral
- 5. At least one aura symptom is positive
- 6. Aura accompanied or followed by headache within 60 minutes

## Quick Diagnosis for the busy PCP: ID Migraine™ - validated screener

## During the last 3 months, did you have the following with your headaches?

You felt nauseated or sick to your stomach?	☐ YES	□ NO
Light bothered you (a lot more than when you don't have headaches)?	☐ YES	□ NO
Your headaches limited your ability to work, study, or do what you needed to do?	☐ YES	□ NO

> 2/3 for migraine


> Sensitivity: 0.81

> Specificity: 0.75

# Migraines can be classified based on frequency. (Classifications affect treatment choices)




Headache frequency of 14 days or less per month



Headache frequency of 15 or more days per month (8 of which meet criteria for migraine) for more than 3 months

## Outline











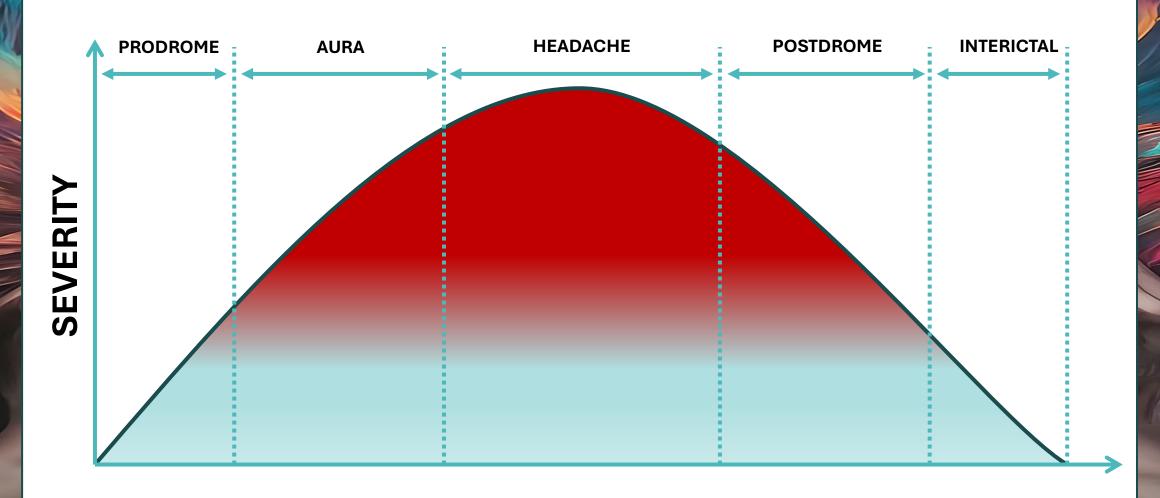








## Migraine occurs in 5 phases.



#### **TIME**

Headache Classification Committee of the International Headache Society. Headache Classification Committee of the International Headache Society (IHS) The International Classification of Headache Disorders, 3rd edition. Cephalalgia. 2018.38 (1):1-211.

#### The prodrome phase occurs in 60% of patients with migraine.



Occurs hours to days before headache



Heightened sensitivity to light and sound



Lethargy



Uncontrollable yawning



**Mood changes** 

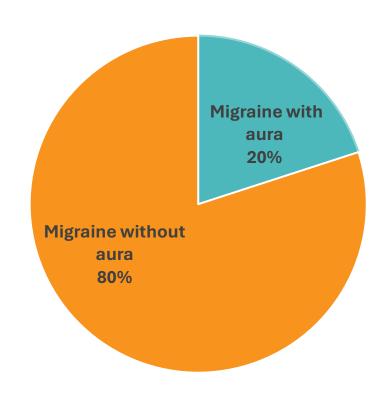


Changes in bowel movements



**Excessive thirst and polyuria** 

In 20% of patients, the headache phase is preceded by an aura.




#### What is an aura?

An aura is a set of complex neurological symptoms that precede or accompany migraines or occur in isolation; usually visual, sensory, motor or a combination.

Visual auras are the most common.

The aura phase or cortical phenomenon is a result of cellular depolarisation of neurons and glial cells in the cerebral cortex.


## Photopsia



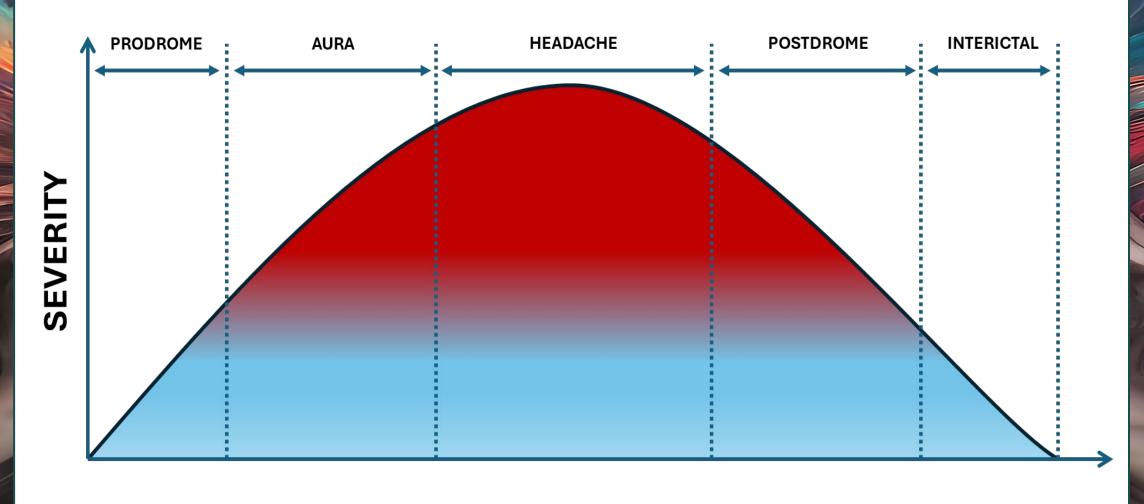
## Fortification spectrum



## Scintillating scotoma



Maximal pain occurs during the headache phase which lasts 4 - 72 hours.



The postdrome phase is the winding down phase with mild symptoms.



**Fatigue** 



**Euphoria** 



Myalgia

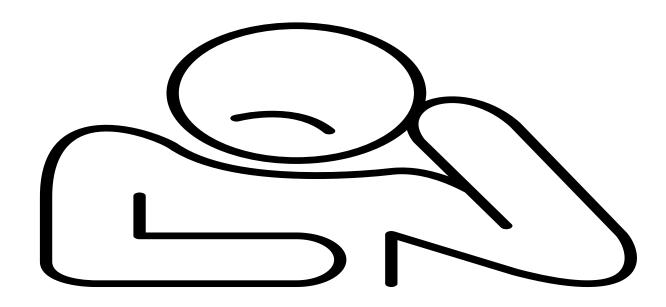


**Anorexia** 



**Food cravings** 

The interictal phase is the period between migraine attacks.



Mild symptoms may persist, though rarely.
Usually, patients experience trepidation when making plans due to unpredictability of attacks.

## Outline




















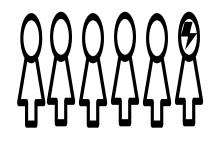
## How Common is Migraine?

- 1 billion people worldwide
- 13% prevalence in US (approx. 39 million Americans)
  - Other diseases with similar prevalence
    - Type 2 DM
    - Asthma
- 18% women; 6-7% men
- Most common neurologic disease seen in primary care
- Most common type of primary headache seen in primary care

## Women are more likely to experience migraines than men.



75% of all persons who experience migraine are women

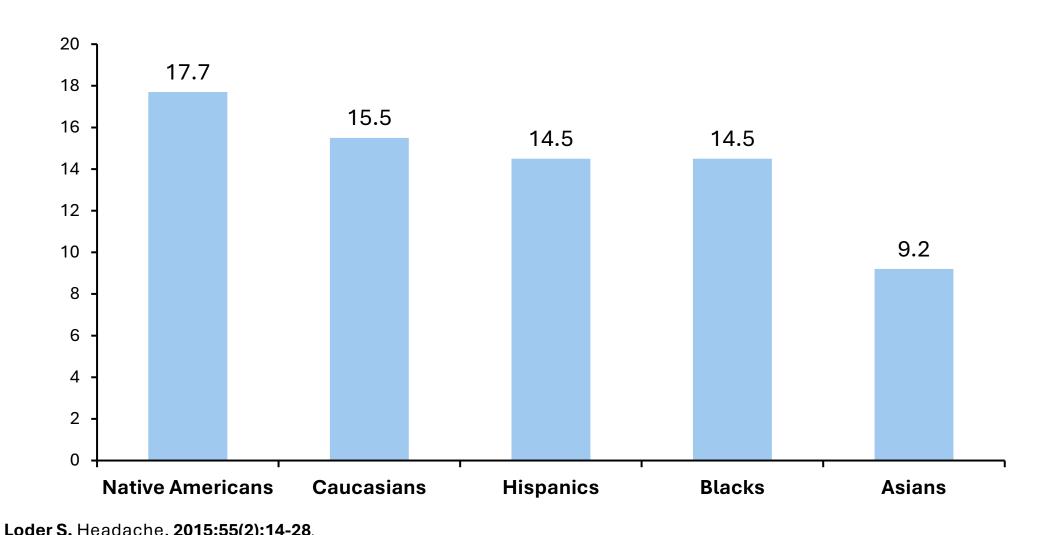


1 in 6 American women experience migraines

Lipton RB, Scher AI, Kolodner K, Liberman J, Steiner TJ, Stewart WF. Migraine in the United States: epidemiology and patterns of health care use. Neurology. 2002;58(6):885-94. doi:10.1212/wnl.58.6.885.

Sun-Edelstein C, Mauskop A. Role of magnesium in the pathogenesis and treatment of migraine. Expert Rev Neurother. 2009;9(3):369-79. doi:10.1586/14737175.9.3.369.

## Prevalence in US in Underrepresented Groups



## Disability of Migraine

- One of leading causes of disability world-wide
  - 2nd cause of YLDs (years lived with disability)
  - #1 in women <50
- Peaks in ages 22-55 for men and women
- Affects 1 in every 4 households in US
- High socio-economic burden
  - Annual total cost (US) estimated \$36 Billion
  - Annual direct + indirect costs is \$9K more in patients diagnosed w/ migraine than "similar" patients w/o migraine

GBD 2016 Disease and Injury Incidence and Prevalence Collaborators. *Lancet*. 2017;390(10100):1211-1259. Steiner TJ, et al. Migraine is the *first* cause of disability in under 50's: will health politicians now take notice? *J Headache Pain*. 2018;19(1):17. Steiner, T.J., Stovner, L.J., Jensen, R. *et al.* Migraine remains second among the world's causes of disability, and first among young women: findings from GBD2019. *J Headache Pain* 21, 137 (2020). https://doi.org/10.1186/s10194-020-01208-0

Bonafede M, Sapra S, Shah N, Tepper S, Cappell K, Desai P. Direct and indirect healthcare resource utilization and costs among migraine patients in the United States [published online February 15, 2018]. *Headache*. doi: 10.1111/head.13275. Bonafede M et al. *Headache*. 2018;58(5):700-714.

## Migraines also have a negative impact on the economy.



40% of adults with chronic migraines are unemployed



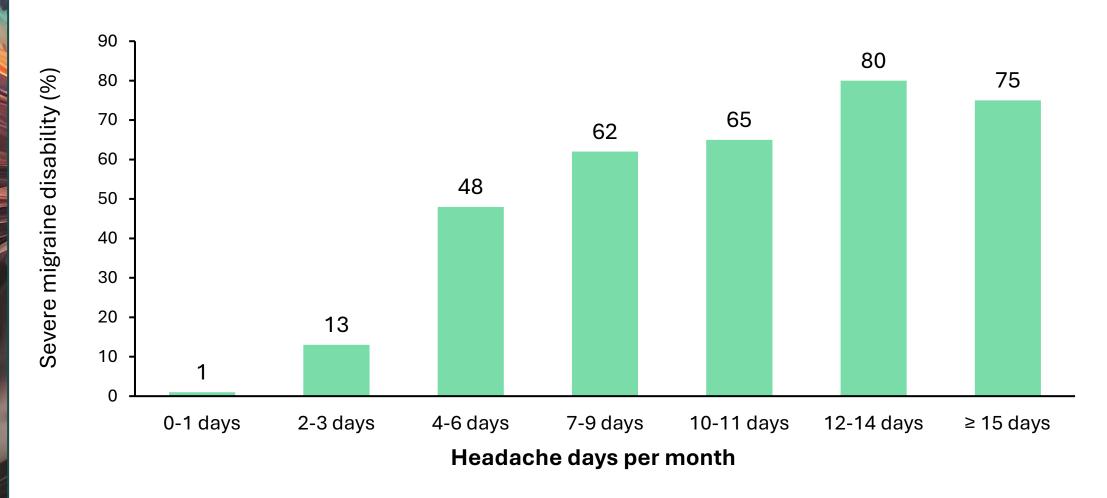
Migraines are responsible for 4 million ER visits annually



Migraines are responsible for \$13 billion loss of productive time in the workforce annually

Burch R, Rizzoli P, Loder E. The prevalence and impact of migraine and severe headache in the United States: Updated age, sex, and socioeconomic-specific estimates from government health surveys. Headache. 2021;61(1):60-68. doi:10.1111/head.14024. Epub

## Severe Headache-Related Disability Increases at ≥ 4 Headache Days/Month



• Blumenfeld AM. Cephalalgia. 2010;31(3):301-315.

## Outline
















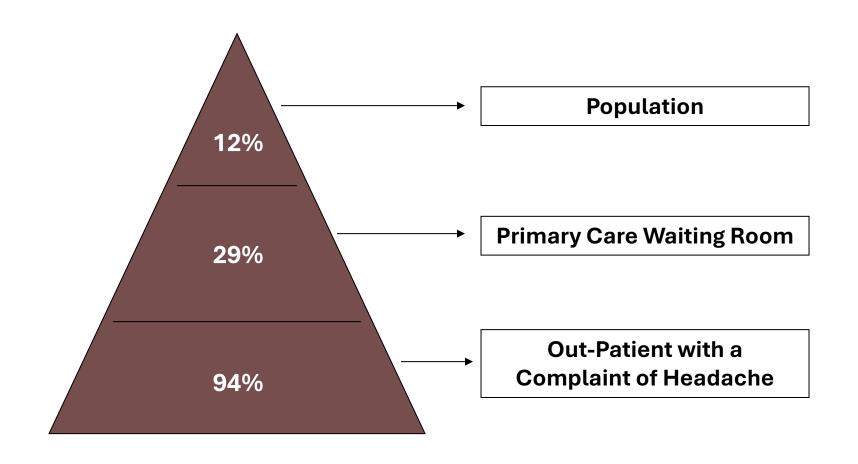




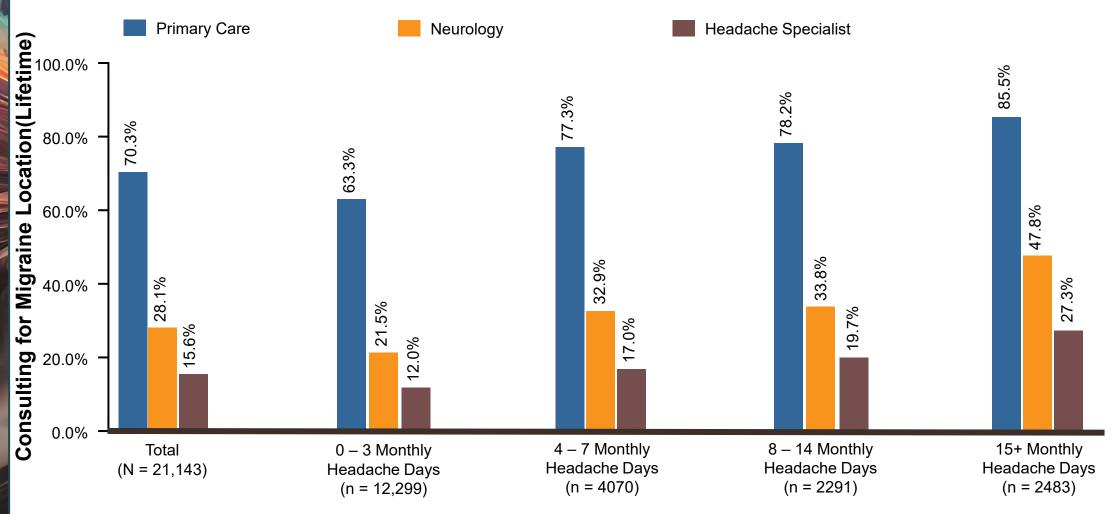
## Migraine in Primary Care

- >37% of women of reproductive age in a primary care provider's waiting room have migraine
- People with episodic tension headache rarely seek medical advice
- Other primary headache disorders infrequently appear in a primary care office
- According to the United Council for Neurologic Subspecialties, there are only 636 (down from 706) certified headache specialists in the United States<sup>1</sup>

## The Prevalence of Migraine in Primary Care



## Lifetime Consultation by Specialty



**Monthly Headache Days Category** 

Lipton RB. *Headache*. 2022;62(2);122-140.

### Current Challenges in Migraine Management

- Access to Healthcare Provider
- Accurate Diagnosis
- Appropriate Treatment Plan

This occurs in only 26.3% for those with episodic migraine and less than 5% for those with chronic migraine!

<sup>&</sup>quot;Research Shows Treatment Disparities Affect Patients with Headache Disorders." AJMC, AJMC, 17 June 2021. Accessed June 20, 2023. <a href="https://www.ajmc.com/view/research-shows-treatment-disparities-affect-patients-with-headache-disorders">https://www.ajmc.com/view/research-shows-treatment-disparities-affect-patients-with-headache-disorders</a>.)

#### Disparities

- African American and Hispanic patients are 25% and 50% less likely to receive a migraine diagnosis than White patients, respectively
- Low socioeconomic background at high risk of underdiagnosis/poor treatment and therefore worse outcomes since household income is associated with migraine prevalence.
- Low income is associated with being uninsured or underinsured harder to get acute treatment leading to higher incidence of chronic migraine and therefore worse disability.
- Many patients of color (33% African Americans, 20% AIAN) report experiencing racial discrimination within the healthcare system. Resulting in 22% and 15% of them avoiding seeking healthcare altogether.

<sup>&</sup>quot;Research Shows Treatment Disparities Affect Patients with Headache Disorders." AJMC, AJMC, 17 June 2021. Accessed June 20, 2023. <a href="https://www.ajmc.com/view/research-shows-treatment-disparities-affect-patients-with-headache-disorders">https://www.ajmc.com/view/research-shows-treatment-disparities-affect-patients-with-headache-disorders</a>.)

### Less than 30% of patients take their medicine correctly.





Poor patient education leads to poor drug adherence

Invalidation of patient experience leads to dissatisfaction and poor drug adherence

Guerrero AL, Negro A, Ryvlin P, Skorobogatykh K, Sanchez-De La Rosa R, Israel-Willner H, Sundal C, MacGregor EA. Need of guidance in disabling and chronic migraine identification in the primary care setting, results from the european MyLife anamnesis survey. BMC Fam

To improve patient satisfaction and drug adherence, care givers need to know what patients' value:



**Drug efficacy** 



Mode of administration with oral being overwhelming preferred



No or minimal side effects

#### Outline





















### Migraines have a strong genetic component.



70% of migraine patients have a first degree relative with a history of migraines

## Environmental and behavioral factors trigger migraine attacks in predisposed patients.




















#### Lack of exercise

Chocolate was previously thought to be a trigger, but this has been disproven.




Hypothalamic activation at the start of a migraine



**Chocolate craving** (effect not cause)

Primary neurogenic and secondary vascular events initiate migraines.

At baseline, patients with migraine have a state of hyperexcitability in their cerebral cortex due to genetic predisposition, and environmental and behaviour factors.



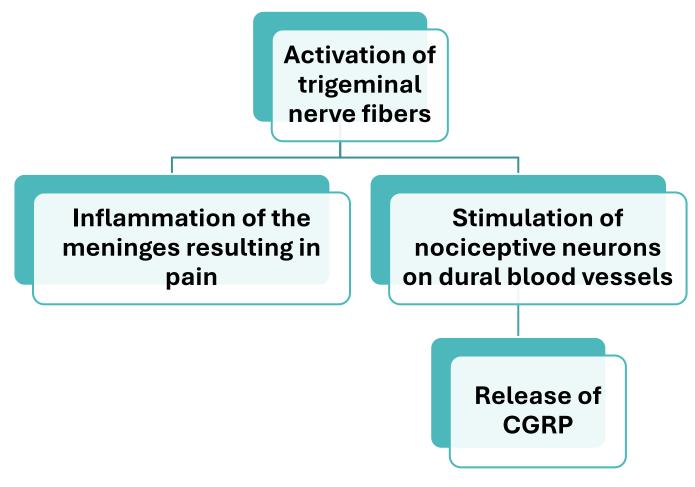
This neuronal excitation spreads (cortical spreading depression) resulting in cellular depolarization.

Neuronal excitation in cortical grey matter spreads from site of origin (cortical spreading depression).

Cellular depolarization occurs which leads to the aura phase or primary cortical phenomenon.

Activation of trigeminal nerve fibers.

## Activation of trigeminal nerve fibers leads to the headache phase.

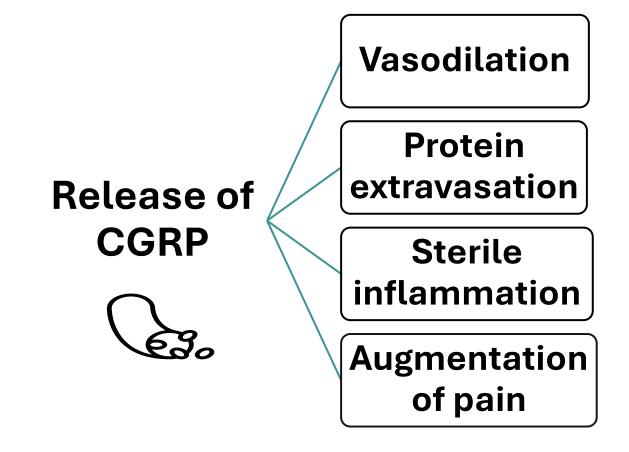


Bolay H, Reuter U, Dunn AK, Huang Z, Boas DA, Moskowitz MA. Intrinsic brain activity triggers trigeminal meningeal afferents in a migraine model. Nat Med. 2002;8(2):136-42. doi:10.1038/nm0202-136.

#### CGRP – The "New Kid" on the Block

- Calcitonin gene-related peptide (CGRP) a 37 amino acid polypeptide in neurons and glial cells (universally present)
- Receptors to CGRP are located throughout the trigeminal system and multiple brain regions (as well as other locations throughout the body)
- CGRP is a vasodilator and causes neurogenic inflammation
- CGRP modulates pain signaling

CGRP is a potent vasodilator that interacts with the vessel walls.



#### Outline




















## The management of migraines involves acute and preventive treatment.

**Goals of Acute Treatment** 

Eliminates headache (i.e. pain freedom, freedom from most bothersome symptom)

Prevent the progression of headaches

**Goals of Preventive Treatment** 

Reduce frequency and severity of migraine attacks

Make acute attacks more responsive to acute treatment

#### Goals for Acute Treatment

- Rapid relief of headache pain
- Relief of "most bothersome symptoms" (MBS) including nausea, photophobia and phonophobia
- Sustained pain freedom
- No need to rescue or take a 2<sup>nd</sup> dose
- Return to full function
- Little to no side effects from acute medication

#### **Acute Treatment Options**

- Triptans (5 HT-1B and 1D receptor agonists)
- Ergots/Dihydroergotamine
- NSAIDS
- Non-specific options (Analgesics, Butalbital, Narcotics)
- Non-invasive devices
- Oral CGRP receptor antagonists
- Ditan (Lasmiditan selective 5 HT-1F receptor agonist)

#### Safety Concerns: Acute Migraine Treatment Options

- Triptans and Ergots/Dihydroergotamine are all contraindicated in patients with coronary artery disease, peripheral vascular disease, uncontrolled high blood pressure and those at high risk of cardiac disease
- Triptans and Ergots/Dihydroergotamine should not be taken in the same 24-hour period due to risk of vasoconstriction
- Risk of medication overuse with triptans
- Narcotics and Butalbital are non-specific in treatment of acute migraine, can lead to medication overuse, overdose, sedation, abuse, and can cause preventives to be less effective
- NSAIDs contraindicated in many patients due to GI issues or those at risk for GI bleeding and those with certain kidney conditions
- Driving precaution with the Ditan Lasmiditan (8 hours)

## Medication overuse can lead to progression of episodic migraines to chronic migraines.

#### **Opiates**

If taken for more than eight days per month

#### **Barbiturates**

If taken for more than five days per month

#### **Triptans**

Associated with frequency of migraines and medication use for 10 - 14 days per month

#### **Acute Medications**

Medication Class	Dosing/Formulations	Prescribing Considerations
Triptans (7 available): Sumatriptan, Rizatriptan, Zolmitriptan, Almotriptan, Eletriptan, Naratriptan, Frovatriptan	Multiple dosing options  Oral, nasal, injectable, breath powered formulations	Contraindicated in patients with CV disease, uncontrolled HTN, PVD Risk of medication overuse and MOH Cannot take within 24 hrs of DHE
DHE - Dihydroergotamine mesylate	0.725mg delivered via a "POD" (precision olfactory delivery)	Contraindicated in CVD, HTN, PVD Cannot take within 24 hrs of triptan
Gepants Rimegepant Ubrogepant	75mg oral dissolvable tablet 50mg, 100mg tablet	
Ditan (Lasmiditan)	50mg, 100mg (up to 200mg)	Driving restriction 8 hours
NSAIDS (Diclofenac, Naproxen, Celecoxib)		GI, CV

DHE (Trudhesa) Data on File 2019: Impel NeuroPharma, Inc Rimegepant (Nurtec ODT) Data on file. 2018. Biohaven Pharmaceutical Ubrogepant (Ubrelvy) Data on file. 2018. Allergan. Lasmiditan (Reyvow) Indianapolis, IN: Lilly USA, LLC. 1/2021; Data on File

#### Outline



















#### CGRP and Migraine: Where is the Evidence?

- CGRP levels are elevated during a migraine attack (measured external jugular vein)<sup>1</sup>
- Infusion of CGRP in migraine patients can cause migraine<sup>2</sup>
- Infusion of CGRP blocking medication can resolve a migraine attack in a migraine individual<sup>3</sup>
- New targeted CGRP blocking molecules highly effective in the acute treatment of migraine as well as prevention
  - Acute: "Gepants" small molecules
  - Preventive: large monoclonal antibodies, as well as small molecules (gepants)

<sup>1.</sup> Goadsby PJ, Edvinsson L, Ekman R. Vasoactive peptide release in the extracerebral circulation of humans during migraine headache. *Ann Neurol*. 1990;28:183-187. 2. G Lassen LH, Haderslev PA, Jacobsen VB, et al. CGRP may play a causative role in migraine. *Cephalalgia*. 2002;22:54-61. 3. Goadsby PJ, Edvinsson L. The trigeminovascular system and migraine: studies characterizing cerebrovascular and neuropeptide changes seen in humans and cats. *Ann Neurol*. 1993;33:38-56.

The FDA has approved 4 small molecule CGRP receptor antagonists (AKA: gepants) for the treatment of migraine

Ubrogepant (acute)

Rimegepant (acute and preventive)

Gepants

Atogepant (preventive)

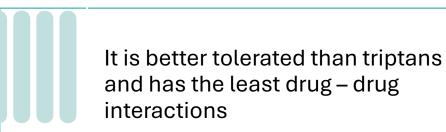
Zavegepant (acute)

### Ubrogepant

Ubrogepant is an oral CGRP receptor antagonist

It is metabolised in the liver

It is used to treat acute migraines studies showed statistically significant percentage of pain freedom within two hours lasting twelve hours compared to placebo



34. Voss T, Lipton RB, Dodick DW, Dupre N, Ge JY, Bachman R, Assaid C, Aurora SK, Michelson D. A phase IIb randomized, double-blind, placebo-controlled trial of ubrogepant for the acute treatment of migraine. Cephalalgia. 2016;36(9):887-98.

#### Rimegepant

Rimegepant is an oral CGRP receptor antagonist



It is used for both acute and preventive treatment of migraine (pain freedom range 2 to 48 hours)



Rimegepant has minor side effects such as nausea and vomiting

#### Atogepant

Oral CGRP receptor antagonist



Preventive treatment: once daily atogepht reduces migraine days per month for more than 50% when compared to placebo



Adverse effects occur at higher doses and include nausea, constipation and upper respiratory tract infections

#### Zavegepant

First third generation gepant approved by the FDA

Intranasal spray (poor oral bioavailability)

Rapid onset of action with relief from pain within fifteen minutes, lasting two hours



Altered sense of taste is the most common side effect

#### Triptans vs New Acute Meds?

- A systematic review indirectly compared the performance of triptans vs lasmiditan, rimegepant, and ubrogepant.
- The review included 64 randomized clinical trials with 46442 participants.
- Primary outcome was the odds ratio (OR) for pain freedom 2 hours after dose
- Secondary outcomes were ORs for pain relief at 2 hours after the dose and any adverse events
- Results: Pain freedom/pain relief OR of new agents higher than placebo but lower than triptans
- Adverse events higher for Lasmiditan and triptans than gepants

There are NO clinical trials that directly compare triptans with gepants (and Lasmiditan). This review recommended such a study be carried out for a better picture on how these classes of drugs compare.

#### Summary of benefits of gepants

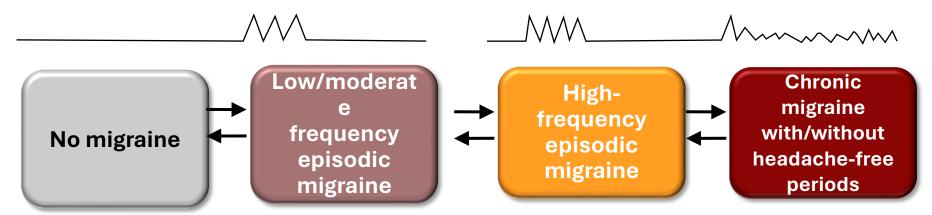
✓ Better tolerated/ fewer milder adverse effects

Not associated with progression to chronic migraines due to medication overuse

Can be used with other medications as dual therapy

#### When Do We Offer Prevention for Migraine?

- Migraine Frequency
  - 4 or more migraine headache DAYS (with impact) offer prevention (Disability increases!)
- Migraine Classification
  - Episodic (EM) less than 15 days per month of headache
  - Chronic (CM) 15 or more headache days per month of which 8 or more meet criteria for migraine for at least 3 months



## FDA Approved Oral Medications for Prevention of Episodic Migraine

- Divalproex sodium
- Topiramate
- Timolol
- Propranolol

Note: Others commonly used but not FDA approved include Amitriptyline, Venlafaxine, Metoprolol, Naldolol, Atenolol, Nortriptyline, Duloxetine, Verapamil, Gabapentin, Candesartan, Fluoxetine, Escitalopram, Cyproheptadine

Short-term prevention menstrual migraine: Frovatriptan, Naratriptan, Sumatriptan, Zolmitriptan, Rizatriptan. All have shown efficacy in clinical trials but not FDA approved for prevention.

#### Onabotulinum Toxin A

- FDA approved for chronic migraine only (not EM)
- Approved protocol is 155 units injected in 31 individual sites every 12 weeks
- Sites include procerus, corrugators, frontalis, temporalis, occipitalis, upper paracervicals, and upper trapezius
- FDA approved for chronic migraine in 2010
- MOA includes inhibition of release of neuropeptides including CGRP from peripheral nervous system

#### Gepants – For Prevention

- Atogepant
  - Oral CGRP Receptor Antagonist for the prevention of <u>episodic and</u> <u>chronic</u> migraine
  - Dosing: 10mg, 30mg, 60mg options
- Rimegepant
  - Oral CGRP **Receptor** Antagonist for the prevention of <u>episodic</u> migraine
  - Dosing 75mg QOD

# Anti-CGRP Monoclonal Antibodies for Migraine Prevention

- Target specific
  - Block CGRP receptor or bind the CGRP ligand
- Net effect
  - Block CGRP activity
  - Lessen the migraine cascade of inflammatory activity
  - Prevent transmission of pain signals to travel to higher order neurons
- Anti-CGRP mABs are large monoclonal antibodies and cannot cross the blood-brain barrier to any significant degree
- Anti-CGRP mABs work on the peripheral nervous system (PNS)

#### Anti-CGRP Monoclonal Antibodies

- Work on peripheral nervous system
- No central nervous system (CNS) side-effects
- No effect on liver or kidney
- No drug-drug interactions
- Degraded by enzymatic proteolysis
- Favorable side-effect profile in clinical trials
- Approved for migraine prevention in adults (EPISODIC AND CHRONIC)

- No data in pregnancy and breastfeeding
- Not available in oral tablet
- Expensive to make (grown in cell cultures)
- CGRP is a vasodilator –
   CV considerations?
  - Stable CV in trials no "red flags"
- Immunogenicity is possible impact unclear
- More similar than different

#### CGRP – mAB's

mAB	Dosing/Frequency	Safety Considerations
erenumab CGRP receptor blocker	70mg or 140mg SC monthly	Constipation, HTN (post- marketing), Rash, alopecia, angioedema, anaphylaxis
fremanezumab CGRP ligand blocker	225mg SC monthly <u>or</u> 3x225mg SC quarterly (=675mg)	Hypersensitivity reactions (rash, pruritis, urticaria)
galcanezumab* CGRP ligand blocker	120mg SC monthly (requires 240mg loading dose)	Hypersensitivity reactions (rash, urticaria, dyspnea, angioedema, anaphylaxis)
eptinezumab CGRP ligand blocker	100mg or 300mg IV infusion monthly	Hypersensitivity reactions (angioedema, urticaria, facial flushing, rash)

<sup>\*</sup>Additional indication for treatment of episodic cluster headache: Dosing is 300mg (3x100mg syringes) SC

At onset of cluster attach and continue monthly until cluster attack breaks.

erenumab (Aimovig) Aimovig (erenumab-aooe) prescribing information. 2018. Amgen Inc. fremanezumab (Ajovy) Fremanezumab-vfrm prescribing information. 2018. Teva Pharmaceuticals USA. galacnezumab (Emgality) Stauffer VL, et al. Presented at: *IHC 2017*. Abstract PO-01-184. Data on file, Eli Lilly and Company

eptinezumab (Vyepti) Vyepti (Eptinezumab) prescribing information. 2020. Lundbeck Seattle BioPharmaceuticals, Inc.

### The American Headache Society recommends CGRP targeted treatments in the following migraine patients:

#### Guidelines

- Acute treatment in moderate to severe attacks in patients who do not respond, or have a contraindication, to triptans
- Gepants/mAbs for preventive treatment in patients who respond well to acute gepants.
- As part of dual therapy in patients with severe attacks

#### Outline











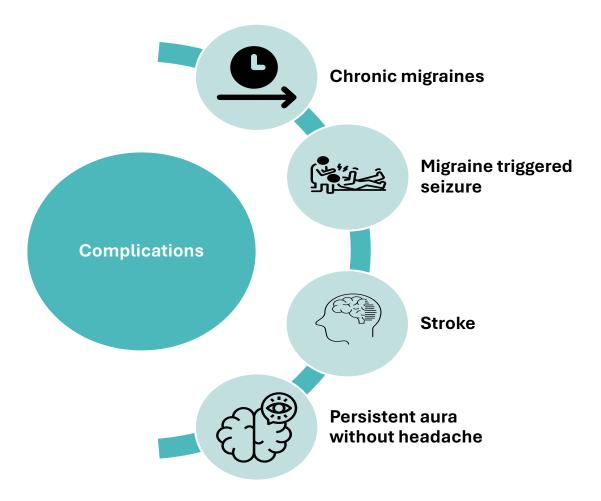








## Migraines are associated with the following complications:



Patients with migraine are more likely to suffer from cerebrovascular and cardiovascular events if:









Anderson, P. Migraine Tied to Hypertension Risk in Women. Medscape Medical News. Available at https://www.medscape.com/viewarticle/879249. April 28, 2017; Accessed: July 9, 2024.

#### Migraine as Risk Factor for Stroke

- Migraine is an independent risk factor for stroke in women
   45 years old
- 2-fold increase in ischemic stroke compared to women without migraine
- This increase primarily driven by the subgroup of women who have migraine with aura
- Approximately 1.5 increased risk hemorrhagic stroke in women with migraine
- Other risk factors such as smoking amplify this risk

# Risk of Stroke with Use of Estrogen Containing Contraception in Women with Migraine

- Risk for both ischemic and hemorrhagic stroke higher in high dose (>50 mcg) ethinyl estradiol dose than lower dose (<50 mcg)
- OR ischemic stroke 50 mcg EE 2.9-4.8, OR 1.6-2.7 30-40 mcg EE, OR
   1.7
  - 20 mcg EE, OR .9-1 progestin only pills (data from 3 studies)
- Ischemic stroke risk higher in women with aura (OR 6.1) using combined oral contraception vs women without aura (OR 1.8) who used CHC's within 90 days prior to the first diagnosis of stroke

Sheikh, H., Pavlovic J., Loder, E., Burch R. Risk of Stroke Associated With Use of Estrogen Containing Contraception in Women with Migraine:

#### Outline



















### Migraines have a favourable prognosis.

Prolonged periods of remission are common

Severity and frequency diminish with age

After 15 years, complete remission occurs in:

**30 % of men** 

40% of women

QR Code for Recourse Toolkit

**URL:** 

https://www.pceconsortium.org/toolkit/migraine

### Resource Toolkit



POST-Survey:
Please complete the brief survey by using the Hawaii AFP Polling

Stephen A. Brunton, MD, FAAFP, CDCES

**Executive Director** 

**Primary Care Education Consortium** 

The End

